

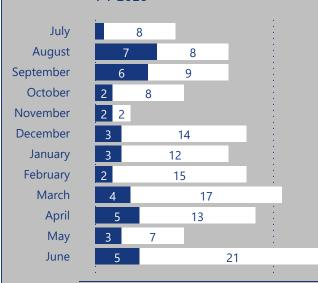
March 2024



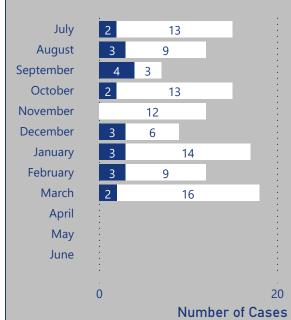
Case Resolution for Current and Prior FY

Outcome • Substantiated • Unsubstantiated

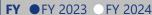
FY 2023

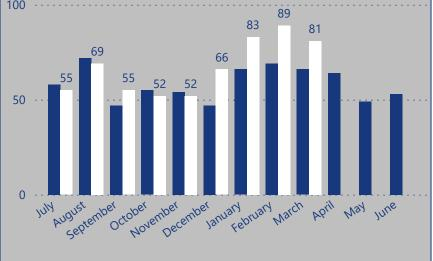


FY 2024

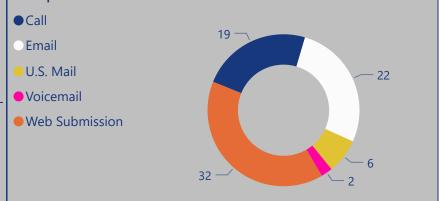


Complaints Received for Current and Prior FY



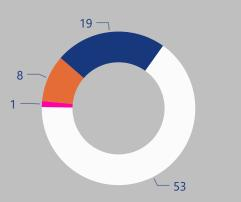


Complaint Intake for March



Complaint Disposition for March





Top Secretaries by Complaints Received in March

| | • |
|-----------------------------------|----|
| Secretary of Health and Human | 26 |
| Resources | |
| Secretary of Public Safety and | 20 |
| Homeland Security | |
| Secretary of Transportation | 11 |
| Secretary of Education | 8 |
| Secretary of Natural and Historic | 2 |
| Resources | |
| Total | 67 |
| | |

Top Agencies by Complaints Received in March

| Department of Corrections | 16 |
|-------------------------------|----|
| Department of Social Services | 10 |
| State Department of Health | 9 |
| Department of Transportation | 7 |
| Department of Motor Vehicles | 4 |
| Total | 46 |
| | |

Top Allegations for Complaints Received in March

| Other | 24 |
|-----------------------------------|----|
| Non-Compliance with Agency Policy | 15 |
| Time Abuse | 11 |
| Safety/Security Concerns | 9 |
| Inadequate Job Performance | 7 |
| Total | 66 |

| | FY 202 | .3 | | FY 202 | 24 | | | | | | | | | Total |
|--|--------|-----|-----|--------|------|-----|----|----|-----|-----|-----|-----|--------------------|-------|
| Secretaries • | Apr | May | Jun | Jul | Aug | Sep | 0 | ct | Nov | Dec | Jan | Feb | Mar | |
| Secretary of Administration | 3 | 1 | 1 2 | 2 | 1 3 | 3 | 1 | 2 | 3 | 2 | 2 | 2 | 1 1 | 22 |
| Secretary of Agriculture and Forestry | | 3 | 3 | | 1 ' | | | 1 | | 1 | 1 | | 1 | 9 |
| Secretary of Commerce and Trade | 2 | | (| 5 | 3 ' | l | 1 | 1 | | | 2 | 2 | 1 1 | 18 |
| Secretary of Education | 9 | 3 | 3 7 | 7 8 | 3 10 |) | 9 | 6 | 5 | 6 | 5 7 | 7 1 | <mark>17</mark> 8 | 100 |
| Secretary of Finance | | | 2 | 2 | 1 ' | l | 2 | 2 | 3 | 1 | 2 | 2 | 2 1 | 17 |
| Secretary of Health and Human Resources | 16 | 11 | 15 | 5 1! | 5 17 | 7 | 11 | 13 | 14 | 13 | 17 | 7 1 | <mark>18</mark> 26 | 186 |
| Secretary of Labor | 10 | 3 | 3 3 | 3 | 7 . | l | 4 | 4 | 1 | 2 | 9 | 9 | 1 | 45 |
| Secretary of Natural and Historic Resources | 1 | 1 | | | 3 | 3 | 1 | 3 | 2 | 3 | 3 1 | | 2 | 17 |
| Secretary of Public Safety and Homeland Security | 9 | 10 | 8 | 3 12 | 2 19 | | 14 | 13 | 8 | 22 | 33 | 3 3 | 31 20 | 199 |
| Secretary of Transportation | 10 | 3 | 3 5 | 5 4 | 4 7 | 7 | 7 | 5 | 8 | 4 | ļ 4 | 4 1 | l5 1 1 | 83 |
| Secretary of Veterans and Defense Affairs | 1 | 1 | l 1 | | 2 | 2 | 2 | | 3 | 2 | 2 | | 2 | 15 |
| Total | 61 | 41 | 49 | 52 | 2 65 | 5 ! | 52 | 50 | 47 | 56 | 79 | 8 | 35 74 | 711 |

| Legend | | | | | |
|----------------------|-----------|--|--|--|--|
| Number of Complaints | Color Key | | | | |
| 1-9 | Green | | | | |
| 10-19 | Yellow | | | | |
| 20+ | Red | | | | |
| | | | | | |